

Letter Order Visual Discrimination Items in the Purse

Materials

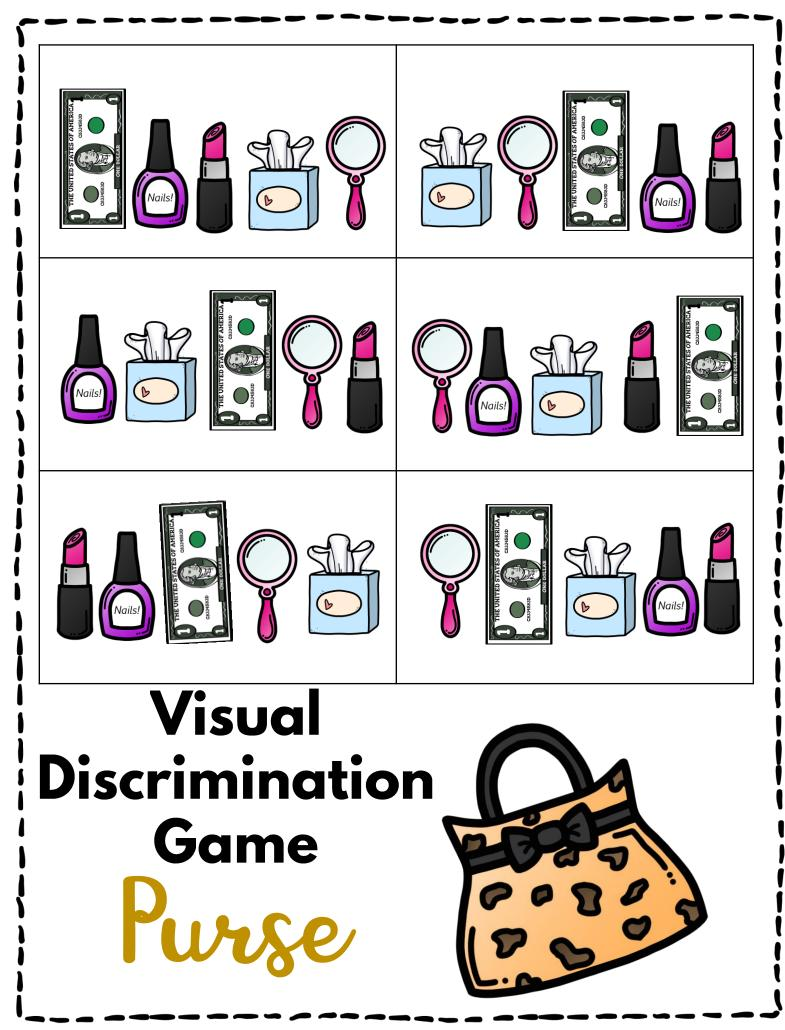
5 Visual Discrimination – Purse Item Boards I set of Visual Discrimination Purse Item Cards (Copy 7 sets of letters for each set of cards– copy the cards on colored cardstock)

Directions

- Match the purse item cards to the board.
- *Optional*: Copy the Purse item cards in a colored cardstock.
 - (It makes it easier for the kiddos to see the boxes covered on the board.)
- The Purse item cards have a <u>line below the contents</u> of the purse so they are not put upside down the game board.)
- When the board is covered the kiddo is finished with the activity



The Teacher Bin

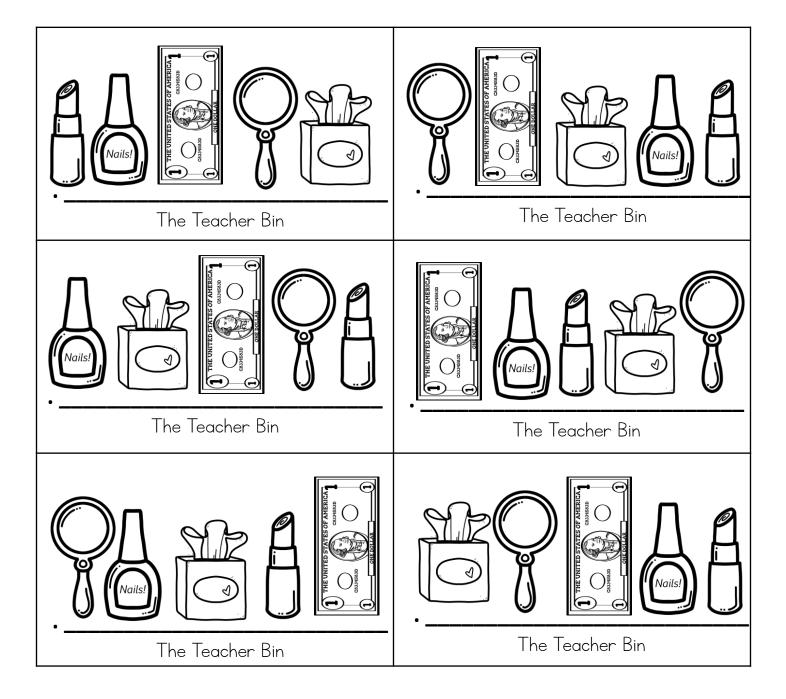




The Teacher Bin

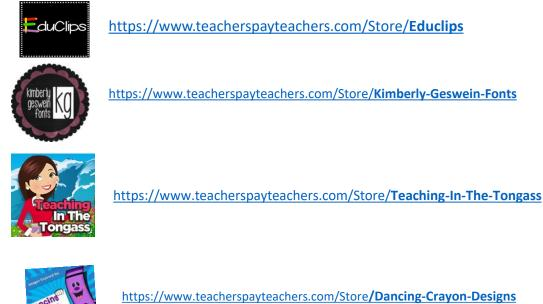






Thank You

- All pages are copyright. You may not create anything to sell or share based off this packet.
- Please do not share with colleagues. This is just meant for your own use. Please send your colleagues to my store to purchase their own copy!
- You are welcome to share via social media and pin this product's main page as long as it provides a link to my store.





https://www.teacherspayteachers.com/Store/Dancing-Crayon-Designs



https://www.teacherspayteachers.com/Store/Ashley-Hughes



www.teacherspayteachers.com/Store/Melonheadz